
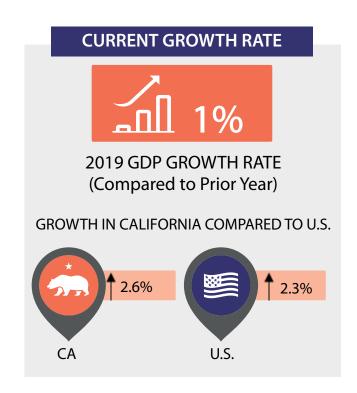
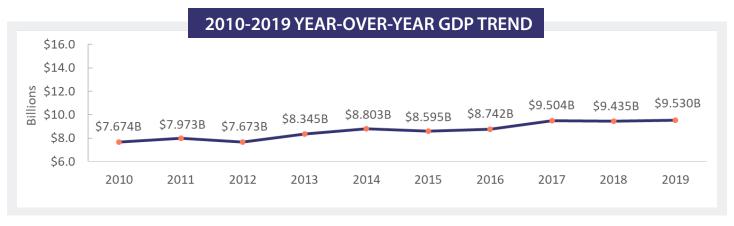
## OUR LOCAL ECONOMY AT A GLANCE



Current GDP is \$9.530 billion for Merced MSA in 2019, an increase of \$94.4 million from previous years and an increase of \$1.8 billion, 24.1% increase, when compared to total GDP in 2010.





% GDP PER INDUSTRY	
22.7% Agriculture, Forestry, Fishing and Hunting	3.5% Transportation, Warehousing
21.0% Finance, Insurance and Real Estate	2.9% Construction
16.2% Government and Government Enterprises	2.3% Wholesale Trade
9.0% Durable and Non-durable Manufacturing	2.1% Hospitality
6.6% Professional, Scientific & Technical and Other services	1.0% Information
6.1% Education and Health Care services	0.6% Utilities
6.1% Retail Trade	